# **MENB1080**





## Medical Switch-Mode Power Supply

- •100-240VAC Universal Input
- •Meets EISA2007, CEC Efficiency Level V, EU (EC) No 278/2009 Phase II
- Desktop Style
- •12V to 24V Single Output Models, up to 80W
- •Modified and Custom Designs Available
- •Regulated Output with Low Ripple
- •Impact-Resistant Polycarbonate Enclosure
- •No Load Power Consumption <0.5W
- •Certified to UL/EN/IEC60601-1, 3rd Edition



3 Year Warranty





Specifications	All Specifications are typical at nominal input, full load at 25°C unless otherwise stated.					
AC Input	100-240Vac, +/-10%, 47-63 Hz, 1∅	MTBF	>100,000 hours calculated			
Input Current	100Vac: 1.5A	Hold-up Time	18 ms min. @ 115Vac, 60 ms min. @ 230 Vac			
Inrush Current	60A peak @ 264Vac, cold start	Overload Protection	Hiccup Mode			
Input Fuse	3.15A, 250V Internal Primary Current Fuse provided	<b>Short Circuit Protection</b>	Hiccup Mode			
Efficiency	Meets International Efficiency Level V	Topology	Switching – Fixed Frequency Flyback			
Output Voltage	See chart	Safety and EMC Approvals	EN/IEC/CSA/UL60601-1, 3 <sup>rd</sup> Edition EMC: See chart			
Output Power	See chart	Dielectric Withstand	Input-Output: 2 MOOP Input-GND: 1 MOOP, Output-GND: 500Vdc			
Ripple and Noise	1% pk-pk max., 20MHz BW	Operating Temperature	0° to 40°C, no derating			
Line/Load Regulation	on Line: +/- 1 to 2%, Load: +/-5% at end of cable	Storage Temperature	-30 to +85°C			
Transient Respons	e 500µs max., 50% load step, typical	Relative Humidity	5% to 95%, non-condensing			
Minimum Load	Not required	Altitude	0 to 10,000 ft			
Case Material	Black 94V0 Polycarbonate	Output Connections Connector: Ault #3,	Cable: 20AWG, 1,800mm, 4 conductor 2.5mm barrel or #51, 6-pin Molex (12V model)			
<b>Case Dimensions</b>	131 x 72 x 43mm See outline drawing	Weight	500g			

EMI/EMC Compliance					
Conducted Emissions	FCC Part 15, Class B, EN55011 Class B, EN55024				
Radiated Emissions	FCC Part 15, Class B, EN55011 Class B, EN55024				
Voltage Fluctuations	EN61000-3-3, Line Flicker				
Static Discharge Immunity	EN61000-4-2, 6kV Contact Discharge, 8kV air discharge				
Radiated RF Immunity	EN61000-4-3, 3V/m.				
EFT/Burst Immunity	EN61000-4-4, 2kV/5kHz				
Line Surge Immunity	EN61000-4-5, 1kV differential, 2kV common-mode				
Conducted RF Immunity	EN61000-4-6, 3Vrms				
Power Frequency Magnetic Field Immunity	EN61000-4-8, 3A/m				
Voltage Dip Immunity	EN61000-4-11 crit. A, 100Vac 60Hz, 40%/5 cycles with 70% full load.				
Line Frequency Harmonics	EN61000-3-2, Class A				

# **MENB1080**

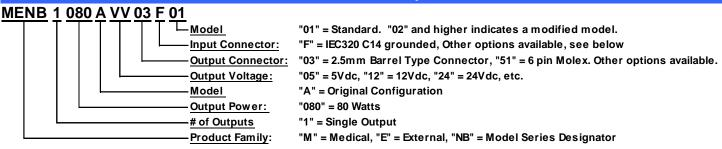
**Universal Input 80 Watt Series** 

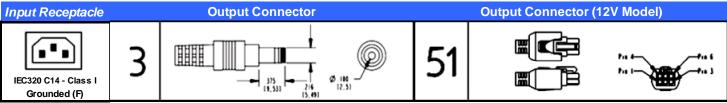
### Medical Switch-Mode Power Supply

#### 3 Year Warranty

Model Number	Volts (V)	Output Current (max)	Max Watts	Ripple (Vp-p max)
MENB1080A1251F01	12 V	6.5 A	78.0 W	120mV
MENB1080A1503F01	15 V	5.2 A	78.0 W	150mV
MENB1080A1803F01	18 V	4.33 A	78.0 W	180mV
MENB1080A2403F01	24 V	3.25 A	78.0 W	240mV

#### **Model Number Key**



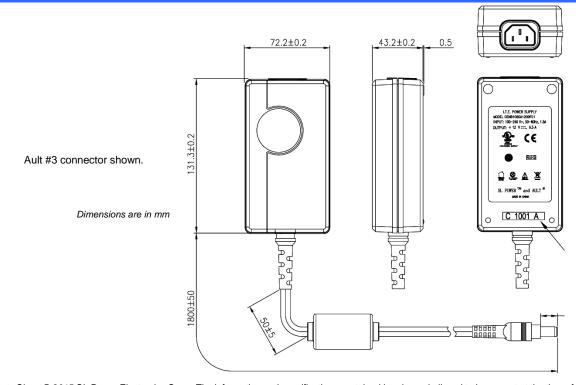


"#3" Connector is 2.5mm barrel type, center (+)

"#51" Connector is Molex 39-01-2060 or equivalent.

"51" Connector Pinout: Pins 1, 4: (+), Pins 3, 6: (-). Mate = Molex 39-01-2061 or equiv.

#### **Outline Drawing**



Data Sheet © 2015 SL Power Electronics Corp. The information and specifications contained herein are believed to be correct at the time of publication. Rev. 8-11-2015 However, SL Power accepts no responsibility for consequences arising from reproduction errors or inaccuracies. Specifications are subject to change without notice.