

ROHS COMPLIANT

THESE DRAWINGS AND SPECIFICATIONS ARE THE PROPERTY OF NorComp AND SHALL NOT BE REPRODUCED, COPIED OR USED AS THE BASIS FOR THE MANUFACTURE OR SALE OF APPARATUS WITHOUT WRITTEN PERMISSION.

DRAWN: P. JENKINS

DATE: 09/13/2011 UNITS = INCHES [MM]

DO NOT SCALE FROM DRAWING SC

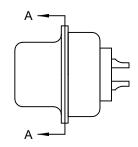


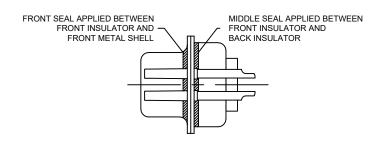
CALE: NTS	SHEET	1	OF	4	
WG NO.	681S	13\	N32	203L	YYY

REV

3

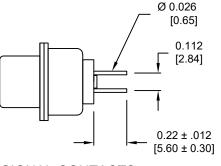
DESCRIPTION: 681 SERIES CONTACTS



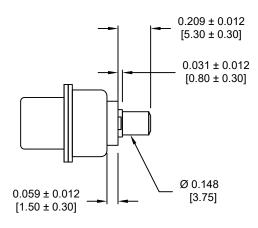


DETAIL A-A
SHOWN FOR REFERENCE ONLY

NOTE: SIGNAL AND POWER CONTACTS COME PRE-LOADED INTO INSULATORS



SIGNAL CONTACTS



POWER CONTACTS

ROHS COMPLIANT



THESE DRAWINGS AND SPECIFICATIONS ARE THE PROPERTY OF NOTComp AND SHALL NOT BE REPRODUCED, COPIED OR USED AS THE BASIS FOR THE MANUFACTURE OR SALE OF APPARATUS WITHOUT WRITTEN PERMISSION.

DRAWN:

P. JENKINS

DATE:

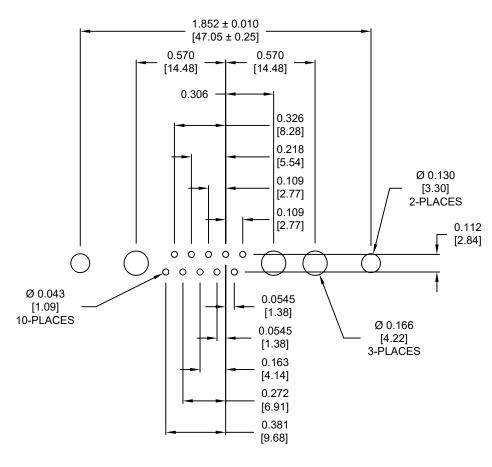
09/13/2011

UNITS = INCHES [MM] DO NOT SCALE FROM DRAWING



SCALE: NTS	SHEET 2	OF	4	REV 3
DWG NO.	681S13	W3	203LYYY	

DESCRIPTION: PCB LAYOUT



RECOMMENDED PCB LAYOUT TOLERANCE ± 0.002 [0.05]

RoHS COMPLIANT

风

THESE DRAWINGS AND SPECIFICATIONS ARE THE PROPERTY OF NOTComp AND SHALL NOT BE REPRODUCED, COPIED OR USED AS THE BASIS FOR THE MANUFACTURE OR SALE OF APPARATUS WITHOUT WRITTEN PERMISSION.

DRAWN:

P. JENKINS

DATE:

09/13/2011

UNITS = INCHES [MM] DO NOT SCALE FROM DRAWING

NorComp)
---------	---

SCALE: NTS	SHEET	OF	4	REV 3
DWG NO.	681S	13W3	203LYYY	

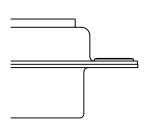
DESCRIPTION: CLINCH NUT HARDWARE

ALL CLINCH-NUTS ARE 4-40 INTERNAL THREADS

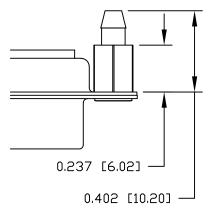
TOLERANCE:

ALL DIMENSIONS ARE ±0.010

0 NO HARDWARE



4 0.237" PCB SIDE



ROHS COMPLIANT

THESE DRAWINGS AND SPECIFICATIONS ARE THE PROPERTY OF NorComp AND SHALL NOT BE REPRODUCED, COPIED OR USED AS THE BASIS FOR THE MANUFACTURE OR SALE OF APPARATUS WITHOUT WRITTEN PERMISSION.

DRAWN:

P. JENKINS

DATE:

09/13/2011

DO NOT SCALE FROM DRAWING UNITS = INCHES [MM]



SCALE: NTS	
DWG NO	_

3

681S13W3203LYYY