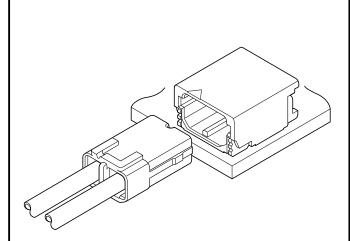


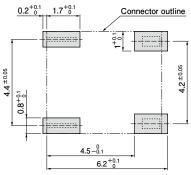
SFH CONNECTOR

1.8 mm pitch/Wire-to-Board connectors/Crimp style and Mating style



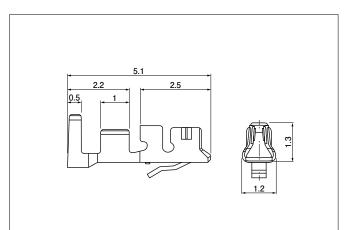
This low profile type connector with height of 3.0mm is designed for connection to stroboscope flash and realized space saving.

- · Contact lance
- Countermeasure for inverse insertion and locking feature



- Note: 1. The above figure is the figure viewed from the connector mounting side. 2. Tolerances are non-cumulative: \pm 0.05mm for all centers.
 - 3. The dimensions above should serve as a guideline. Contact JST for details.

Contact



Standards

Ru: Recognized E60389
: Certified LR20812

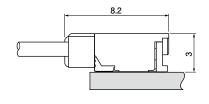
■ Specifications

- Current rating: 4 A AC/DC (AWG #22)
- Voltage rating: 350 V AC/DC
- Temperature range: -25°C to +85°C

(including temperature rise in applying

electrical current)

- Contact resistance: Initial value/10 m Ω max.
 - After environmental testing/ 20 m Ω max.
- Insulation resistance: 1,000 M Ω min.
- Withstanding voltage: 1,700 V AC/minute
- Applicable wire: Conductor size/ AWG #30 to #22 Insulation O.D./ 0.7 to 1.3mm
- * Compliant with RoHS.
- * Refer to "General Instruction and Notice when using Terminals and Connectors" at the end of this catalog.
- * Contact JST for details.



| Model No. | Applicable wire | | | Q'ty/ |
|----------------|-----------------|----------|----------------------|--------|
| | mm ² | AWG# | Insulation O.D. (mm) | reel |
| SSFH-001T-P0.5 | 0.13 to 0.33 | 26 to 22 | 0.95 to 1.3 | 15,000 |
| SSFH-002T-P0.5 | 0.05 to 0.13 | 30 to 26 | 0.7 to 1.25 | 15,000 |

Material and Finish

Copper alloy, tin-plated (reflow treatment)

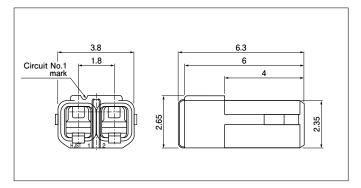
RoHS compliance

| Contact | Crimping | Applicator | | | |
|----------------|----------|------------------|----------------|----------------------------|--|
| Contact | machine | Crimp applicator | Dies | Crimp applicator with dies | |
| SSFH-001T-P0.5 | AP-K2N | MKS-L | MK/SSFH-001-05 | APLMK SSFH001-05 | |
| | | - | - | - | |
| SSFH-002T-P0.5 | AP-K2N | MKS-L | MK/SSFH-002-05 | APLMK SSFH002-05 | |
| | | _ | _ | _ | |

Note: Contact JST for fully automatic crimping applicator.

SFH CONNECTOR

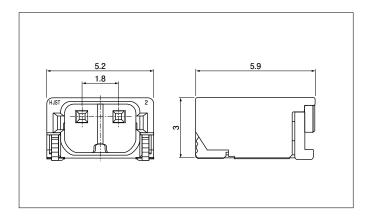
Housing



| No. of circuits | Model No. | Q'ty/bag | | |
|------------------------------|------------|----------|--|--|
| 2 | SFHR-02V-R | 1,000 | | |
| Material and Finish | | | | |
| Thermoplastic resin, UL94V-0 | | | | |

RoHS compliance

Header



| No. of circuits | Model No. | Q'ty/reel | |
|-----------------|----------------|-----------|--|
| 2 | SM02B-SFHRS-TF | 2,000 | |


Material and Finish

Press pin: Copper alloy, copper-undercoated, tin-plated (reflow treatment) Wafer: Heat resisting resin, UL94V-0 Solder tab: Copper alloy, copper-undercoated, tin-plated (reflow treatment)

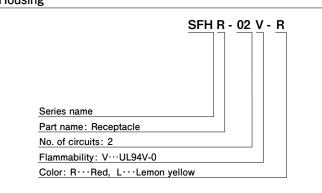
RoHS compliance This product displays (LF)(SN) on a label.

Model number allocation

Contact



Housing



Header

